

Porsche Classic Model Overview

Model	Model Year
356 Urmodell/356 A/356 B/356 C:	
356 Coupé, all derivatives	from 1948 to 1965
356 Cabriolet, Speedster American- Roadster, all derivatives	from 1948 to 1965
356 Convertibe-D (Hardtop)/ Hardtop-Cabriolet, all derivatives	from 1952 to 1965
550:	
550 Coupé, all derivatives	from 1952 to 1957
550 Spyder, all derivatives	from 1953 to 1957
911 Urmodell:	
911 Coupé, all derivatives	from 1965 to 1973
911 Targa, all derivatives	from 1965 to 1973
911 G-Model:	
911 Coupé, all derivatives	from 1974 to 1989
911 Targa, all derivatives	from 1974 to 1989
911 Cabriolet, all derivatives	from 1983 to 1989
911 G-Model Turbo (930):	
911 Coupé, all derivatives	from 1975 to 1989
911 Targa, all derivatives	from 1986 to 1989
911 Cabriolet, all derivatives	from 1986 to 1989
912:	
912 Coupé, all derivatives	from 1965 to 1969 1976
912 Coupé E, all derivatives	
912 Targa, all derivatives	from 1965 to 1969
914:	
914 Targa, all derivatives	from 1970 to 1976
924:	(1076 + 1000
924 Coupé, alle Derivate	from 1976 to 1988
928:	
928 Coupé, alle Derivate	from 1977 to 1995

Model	Model Year
944:	
944 Coupé, all derivatives	from 1982 to 1991
944 Cabriolet, all derivatives	from 1989 to 1991
959:	
959 Coupé, all derivatives	from 1986 to 1988
911 (964):	
911 Coupé, all derivatives	from 1989 to 1994
911 Targa, all derivatives	from 1990 to 1994
911 Cabriolet, Speedster, all derivatives	from 1990 to 1994
911 Turbo, all derivatives	from 1990 to 1994
968:	
968 Coupé, all derivatives	from 1991 to 1995
968 Cabriolet, all derivatives	from 1991 to 1995
911 (993):	
911 Coupé, all derivatives	from 1994 to 1998
911 Targa, all derivatives	from 1994 to 1998
911 Cabriolet, all derivatives	from 1994 to 1998
Boxster (986):	
Boxster Cabriolet, all derivatives	from 1997 to 2004
911 (996):	
911 Coupé, all derivatives	from 1998 to 2005
911 Targa, all derivatives	from 1998 to 2005
911 Cabriolet, all derivatives	from 1998 to 2005
980:	

Carrera GT, Cabriolet, all derivatives

from 2003 to 2006

Legal notice:

© Dr. Ing. h.c. F. Porsche AG Date: 02/2019



Legal notice:

Porsche emergency information sheets have been produced exclusively for emergency services with relevant professional training in assisting people following accidents, and they must be used only for that purpose.

The information they provide includes details of vehicle construction, passive safety systems and alternative drive systems, and a description of the various available equipment options.


Porsche does not claim to have expertise regarding emergency operations. All emergency services must therefore assess this information before using it in an emergency situation and develop strategies and decisions based on their specialist knowledge. We recommend that all emergency services examine representative Porsche vehicles in order to fully understand this information.

This document, including its parts, is protected by copyright. Any commercial use or application requires prior written approval from Porsche AG. This applies in particular to duplication, processing, revision, translation, microfilming and saving and/or processing on electronic systems, including databases and online services.

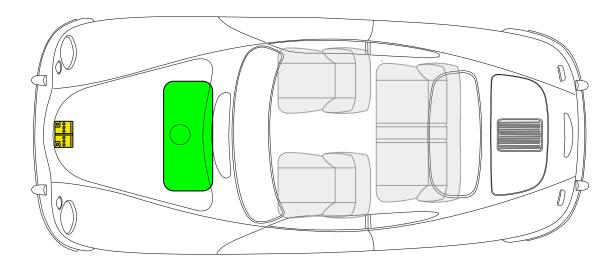
Porsche AG expressly reserves the right to make adjustments or amendments at any time. The information is correct at the time of going to print. Porsche does not accept any obligation to update, amend or replace this information.

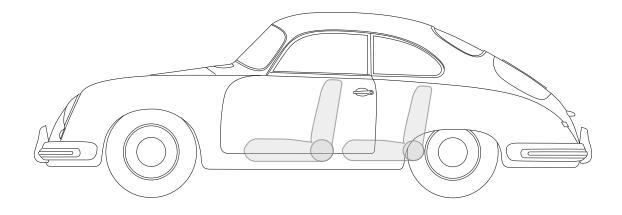


Porsche AG, 356 Urmodell, 356 A, 356 B, 356 C Coupé, all derivatives from Model Year 1948 to 1965











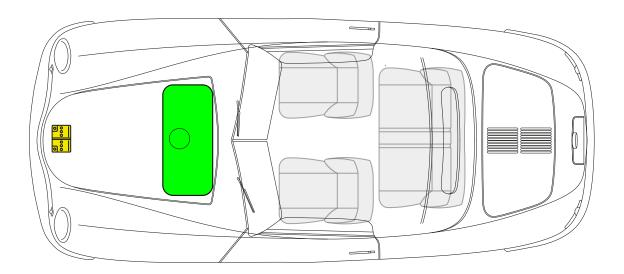


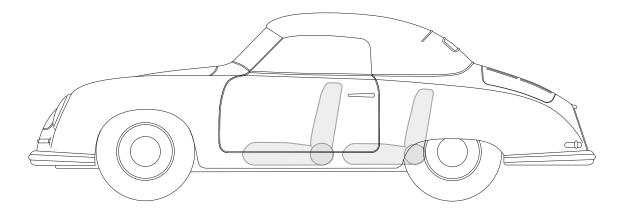


Porsche AG, 356 Urmodell, 356 A, 356 B, 356 C Cabriolet, all derivatives from Model Year 1948 to 1965











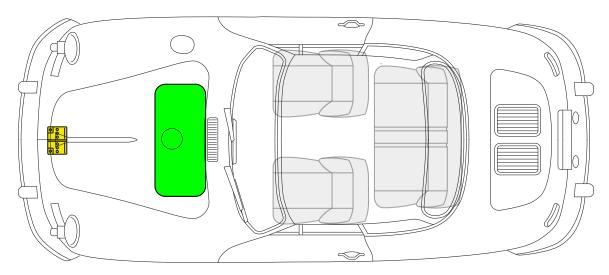


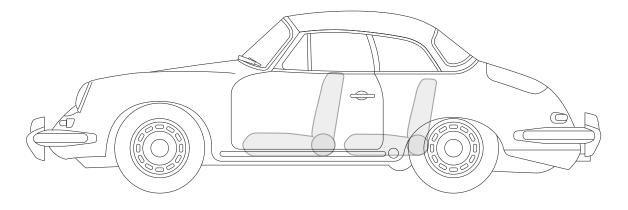


Porsche AG, 356 Urmodell, 356 A, 356 B, 356 C Convertible-D (Hardtop), Hardtop-Cabriolet, all derivatives from Model Year 1952 to 1965









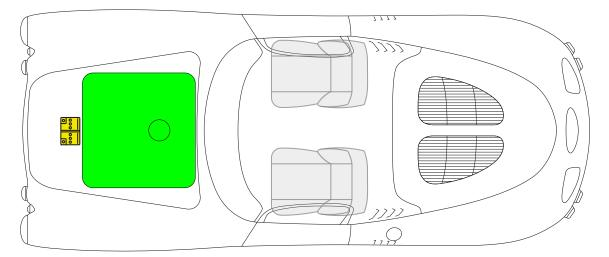





Porsche AG, 550, Coupé, all derivatives from Model Year 1952 to 1957







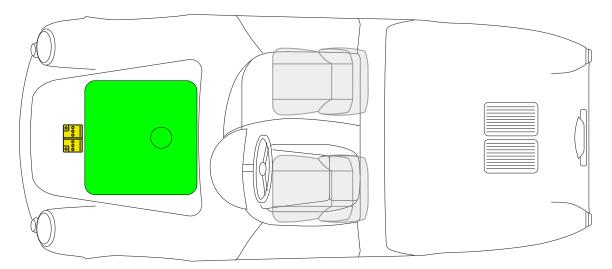


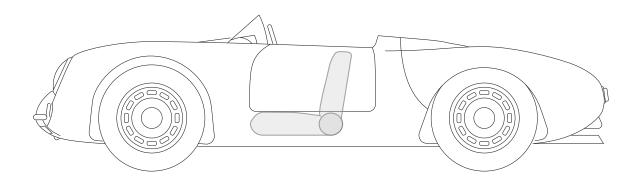




Porsche AG, 550, Spyder, all derivatives from Model Year 1953 to 1957










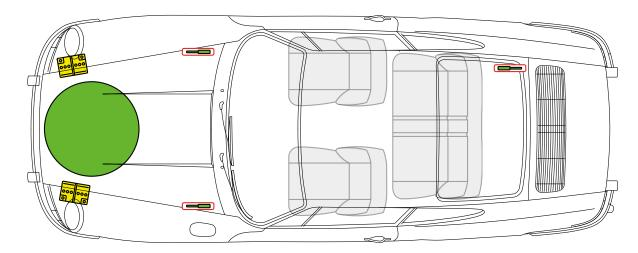


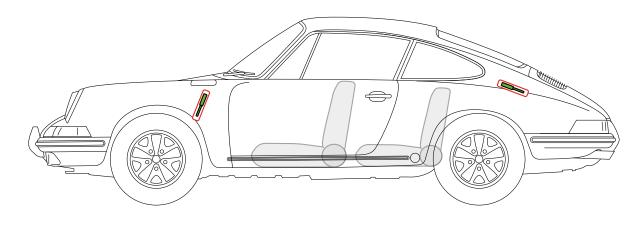


Porsche AG, 911 Urmodell, Coupé, all derivatives from Model Year 1965 to 1973









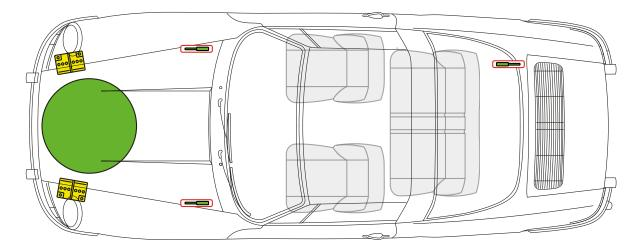


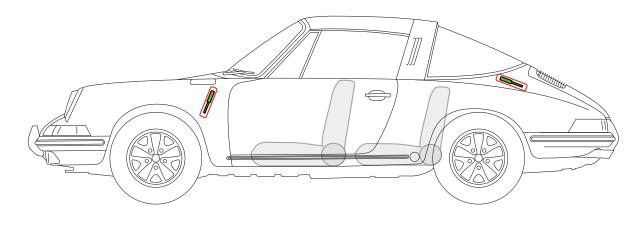


Porsche AG, 911 Urmodell, Targa, all derivatives from Model Year 1965 to 1973










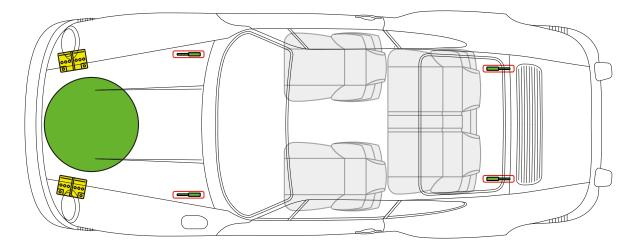


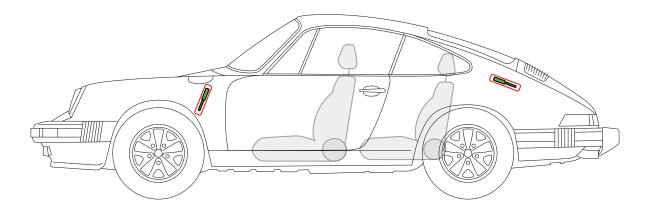


Porsche AG, 911 G-Model, Coupé, all derivatives from Model Year 1974 to 1989







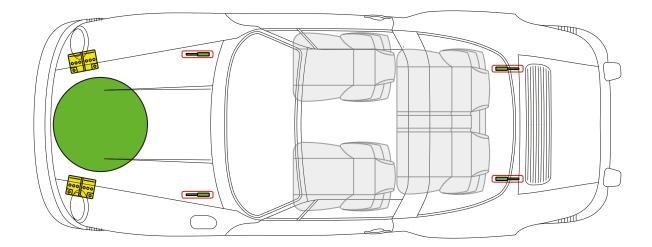







Porsche AG, 911 G-Model, Targa, all derivatives from Model Year 1974 to 1989










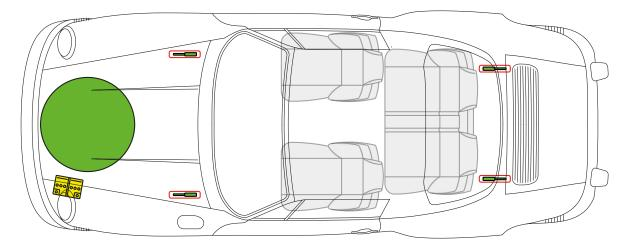


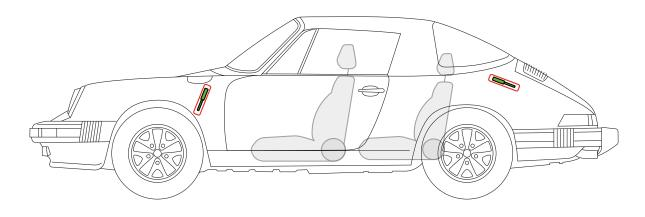
Porsche AG, 911 G-Model, Cabriolet, all derivatives from Model Year 1983 to 1989



-IE







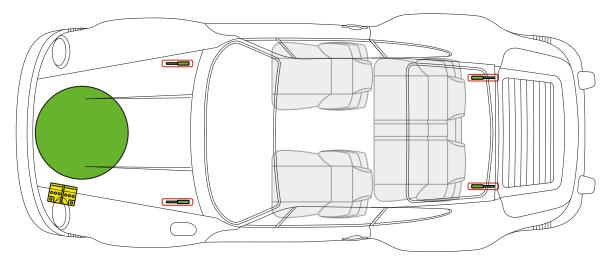


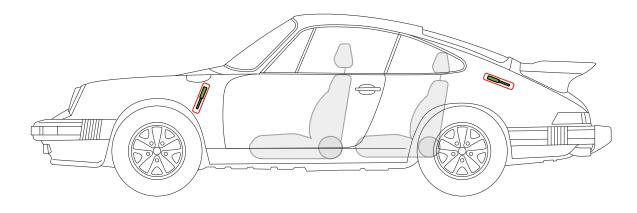


Porsche AG, 911 G-Model Turbo (930), Coupé, all derivatives from Model Year 1974 to 1989










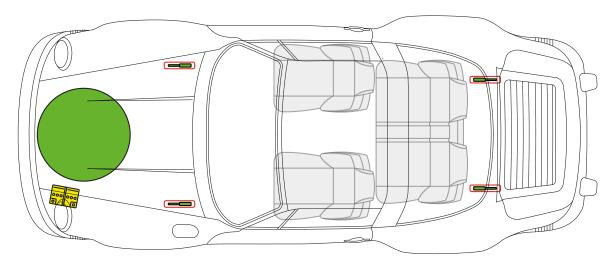


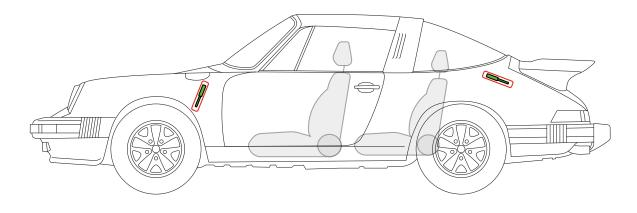


Porsche AG, 911 G-Model Turbo (930), Targa, all derivatives from Model Year 1986 to 1989







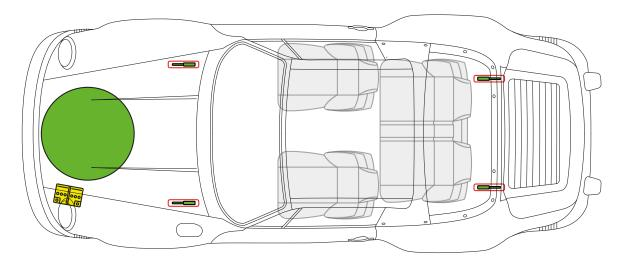


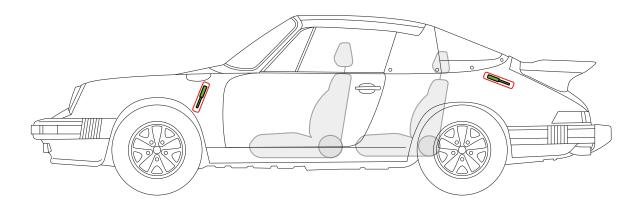




Porsche AG, 911 G-Model Turbo (930), Cabriolet, all derivatives from Model Year 1986 to 1989









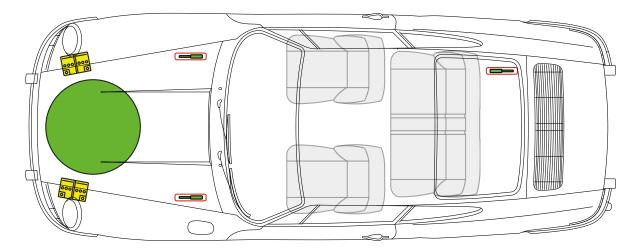


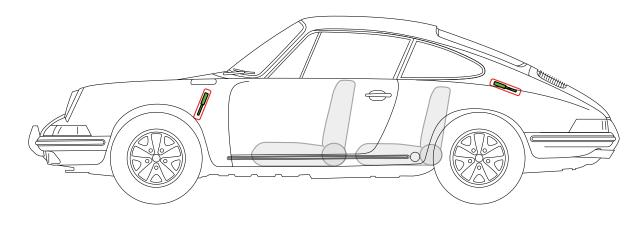
PORSC

Porsche AG, 912, 912 E, Coupé, all derivatives from Model Year 1965 to 1969, Model Year 1976 (912 E)



HE




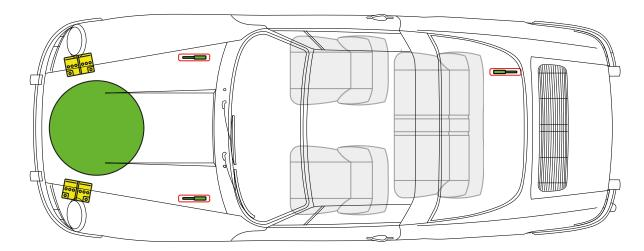


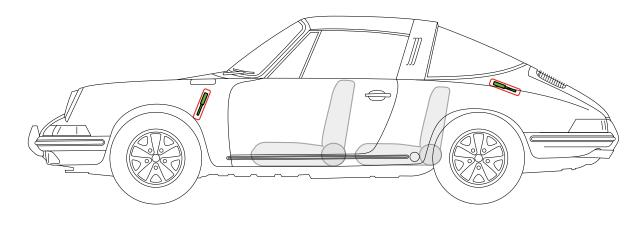




Porsche AG, 912, Targa, all derivatives from Model Year 1965 to 1969







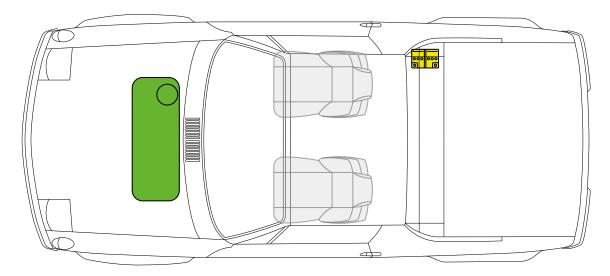


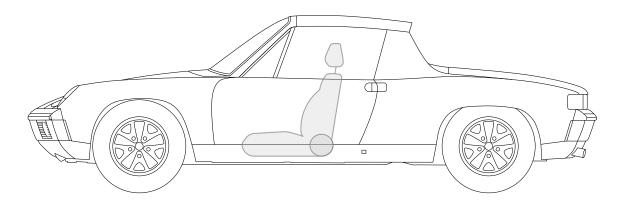


Porsche AG, 914, Coupe, all derivatives from Model Year 1970 to 1976









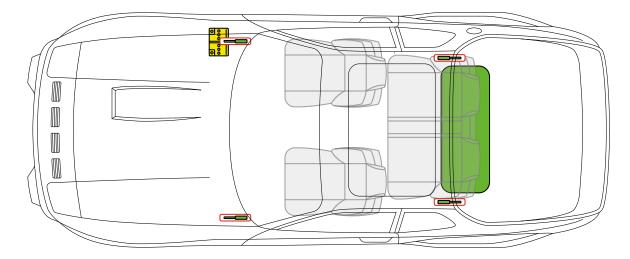


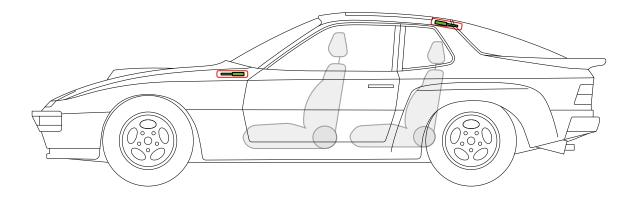


Porsche AG, 924, Coupé, all derivatives from Model Year 1976 to 1988













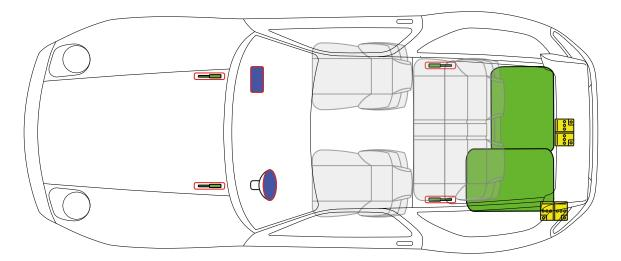
250

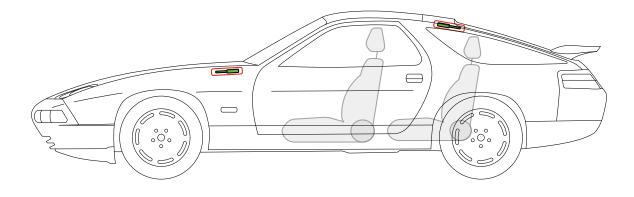
Porsche AG, 928, Coupé, all derivatives from Model Year 1977 to 1995



HE








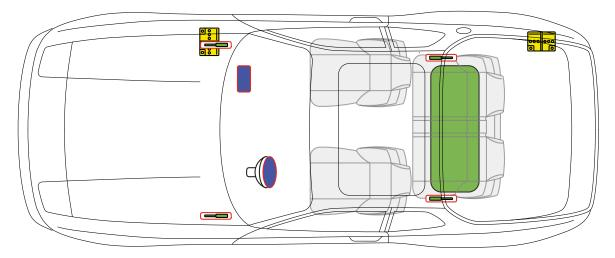


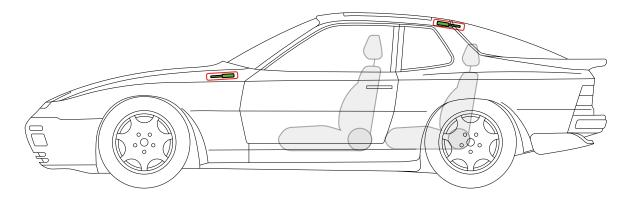


Porsche AG, 944, Coupé, Targa, all derivatives from Model Year 1982 to 1991









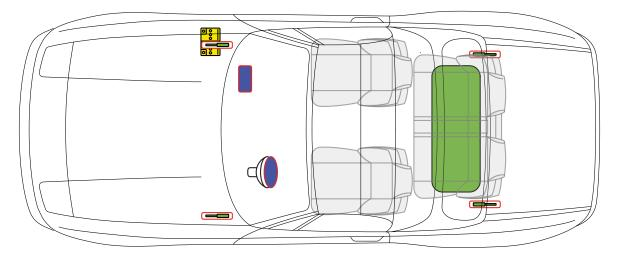


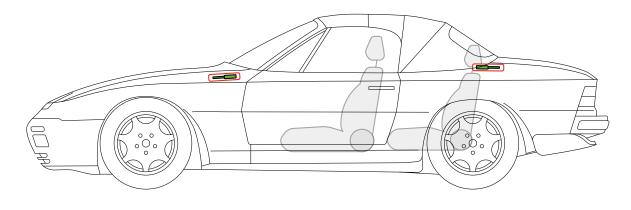


Porsche AG, 944, Cabriolet, all derivatives from Model Year 1989 to 1991









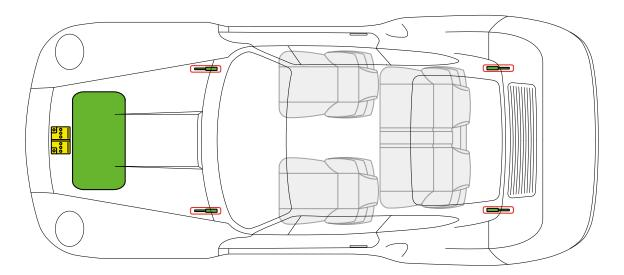


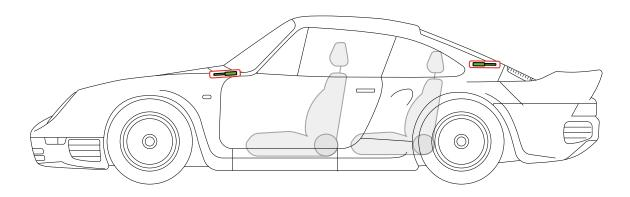


Porsche AG, 959, Coupé, all derivatives from Model Year 1986 to 1988










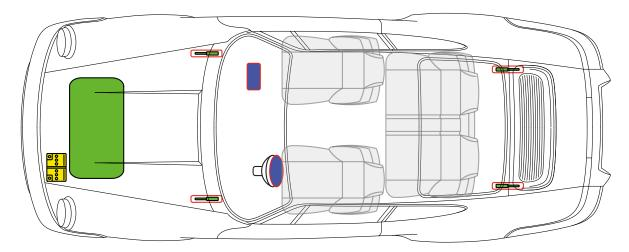


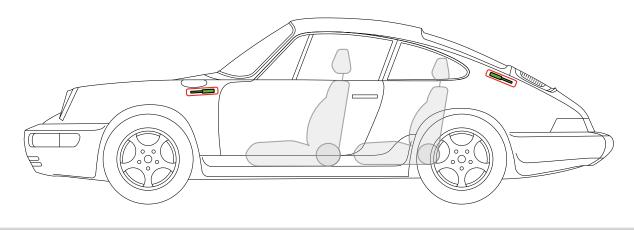


Porsche AG, 964, Coupé, all derivatives from Model Year 1989 to 1994









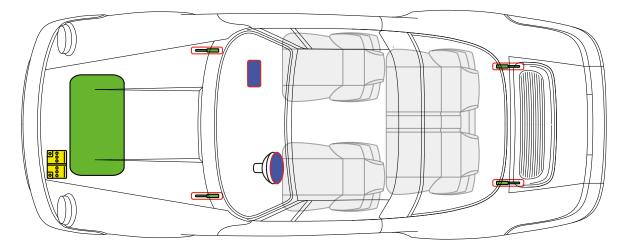


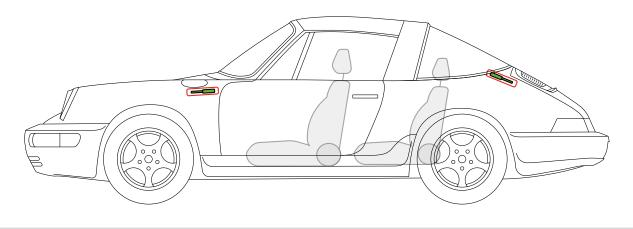


Porsche AG, 964, Targa, all derivatives from Model Year 1990 to 1994









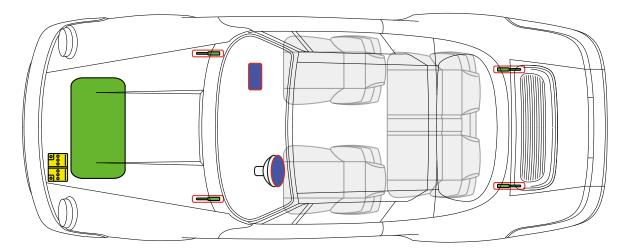


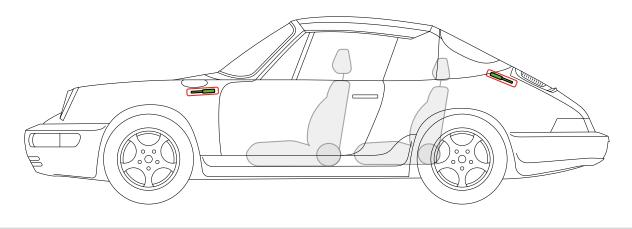


Porsche AG, 964, Cabriolet, Speedster, all derivatives from Model Year 1990 to 1994










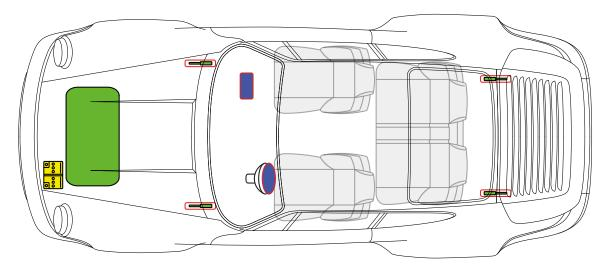


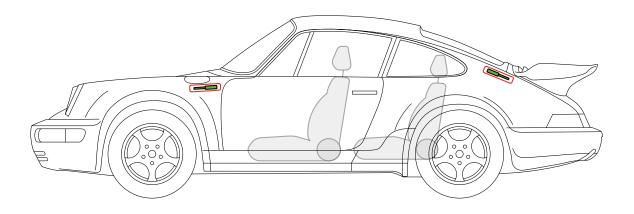


Porsche AG, 964, Coupé, Turbo, all derivatives from Model Year 1990 to 1994









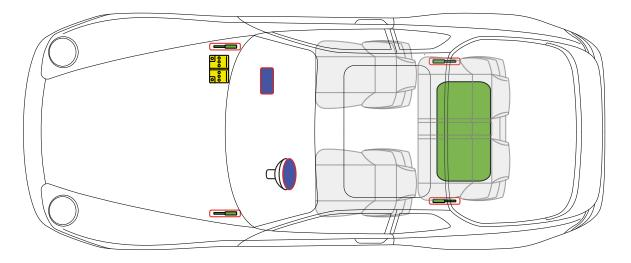


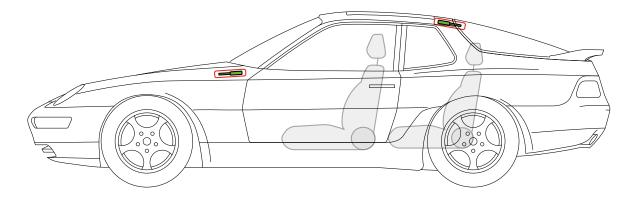



Porsche AG, 968, Coupé, all derivatives from Model Year 1991 to 1995









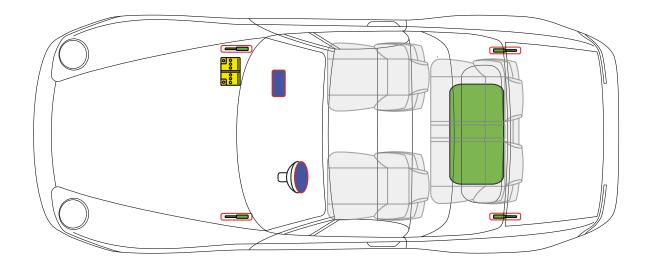


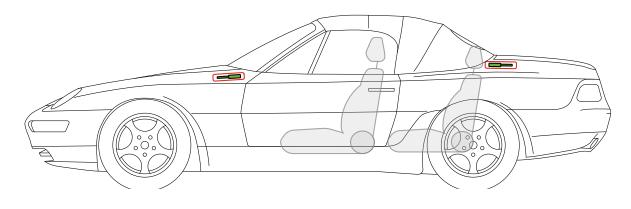


Porsche AG, 968, Cabriolet, all derivatives from Model Year 1991 to 1995










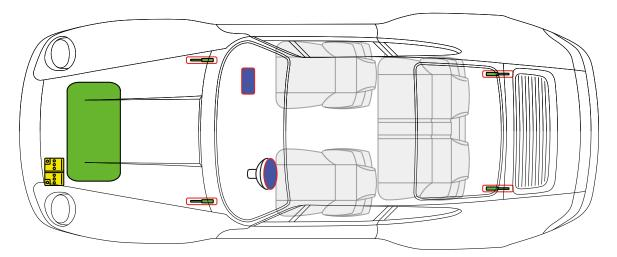


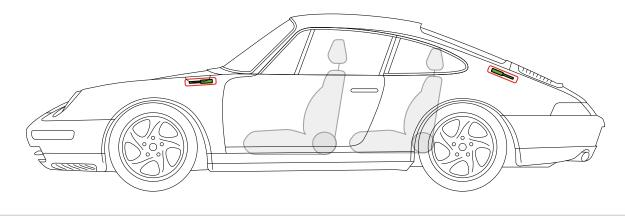



Porsche AG, 993, Coupé, all derivatives from Model Year 1994 to 1998









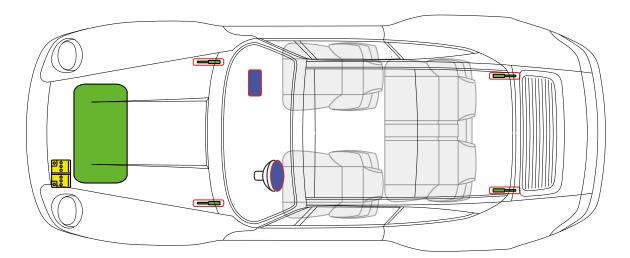


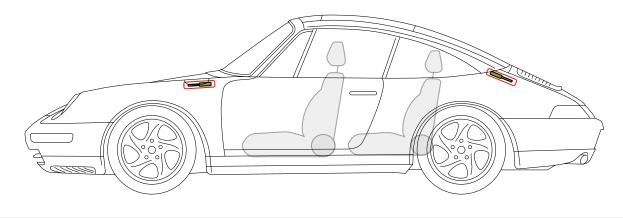


Porsche AG, 993, Targa, all derivatives from Model Year 1994 to 1998









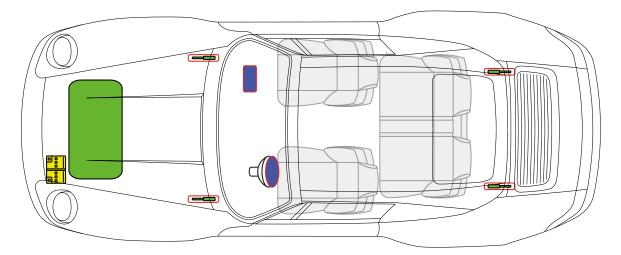


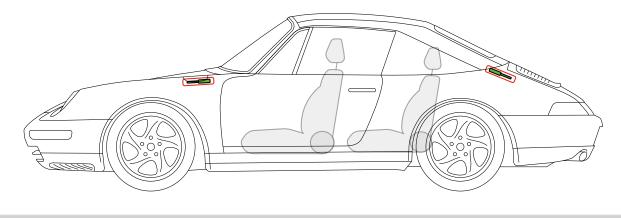



Porsche AG, 993, Cabriolet, all derivatives from Model Year 1994 to 1998









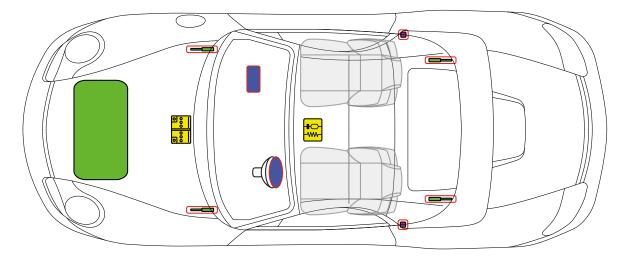


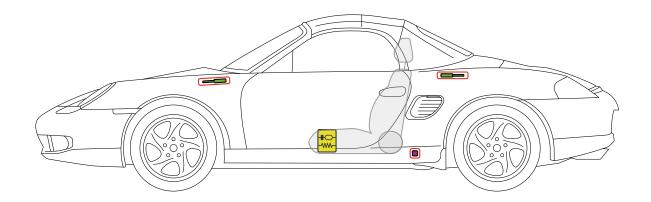


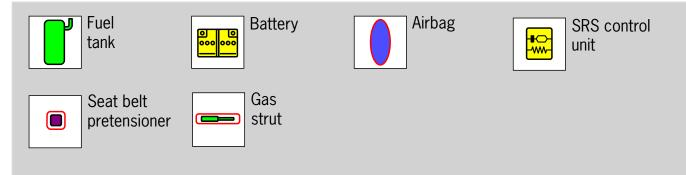
Porsche AG, 986, Boxster, Cabriolet, all derivatives from Model Year 1997 to 2004











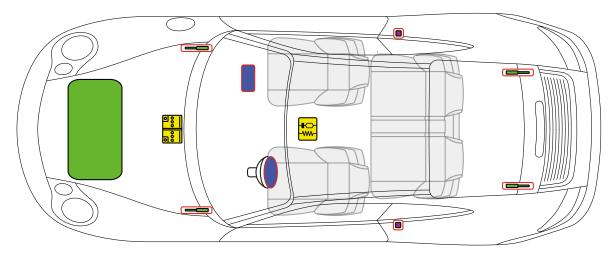


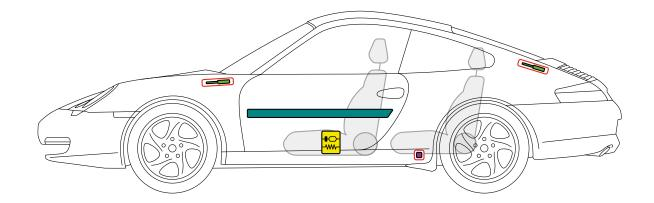


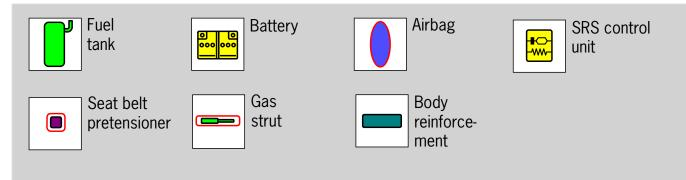
Porsche AG, 996, Coupé, all derivatives from Model Year 1998 to 2005









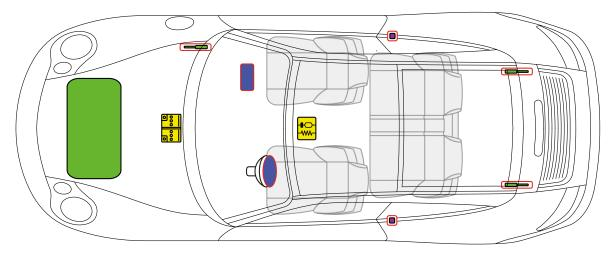


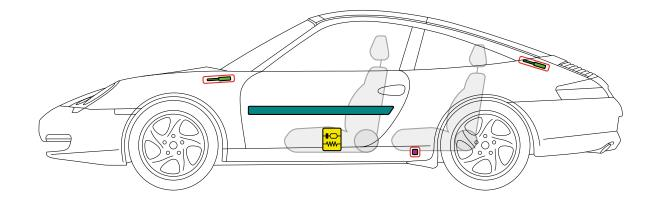


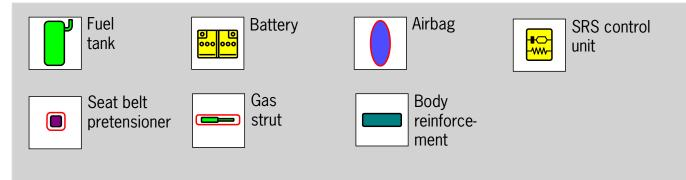
Porsche AG, 996, Targa, all derivatives from Model Year 1998 to 2005









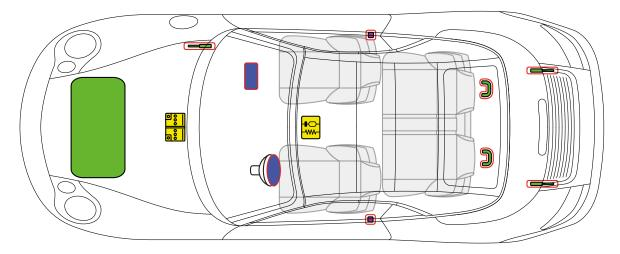


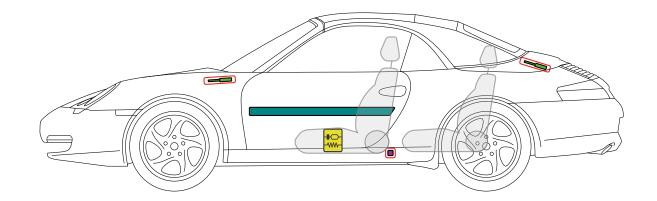


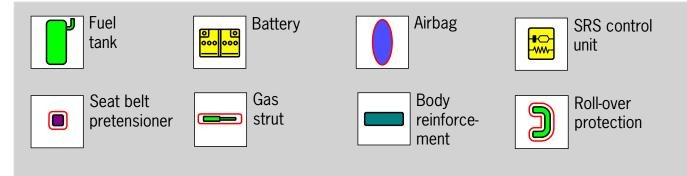
Porsche AG, 996, Cabriolet, all derivatives from Model Year 1998 to 2005













Porsche AG, 980, Carrera GT, Cabriolet, all derivatives from Model Year 2003 to 2006





